


A perfect combination of Safety, Security & Strength specially designed for the progressing school years.



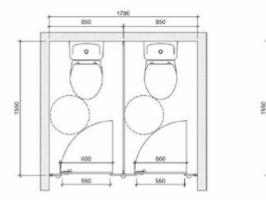


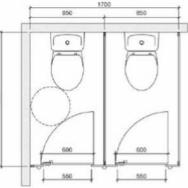
## **HIVE® PROGRESS**

A Solid Grade Laminate panel system designed for high traffic and wet area washrooms

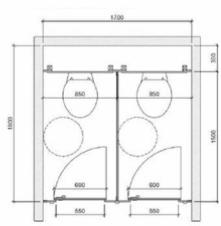












# **SPECIFICATION**

#### **Pilasters/Divisions/Doors:**

- SGL Core/Face:Solid grade laminate with colour finish to both sides giving 13mm nominal thickness
- Edge: Polished and radiused
- Colour: From the Cube colour selector

#### Hardware:

All fittings manufactured from high quality satin anodized aluminium

- Pedestals: Sturdy, solid rolled design with adjustable height to accommodate uneven floors
- Hinges: Ultra durable twin bolt-thru hinges 3nr per door
- Indicator Bolt: Easy slide action lock with integrated buffer and emergency door release facility
- Partition Fixing: Partitions secured with aluminium D brackets and stainless steel bolt-thru fixings
- · Headrail: D section headrail for maximum strength
- Coat Hook: Matching coat hook, 1 per cubicle

Schools

## **TOILET CUBICLES SOLUTION FOR:**

Call: 01692 774920 | Email: info@cube-install.com Cube Install Limited Belmore Place, 6 Bunkell Road, Rackheath Ind Estate, Norwich, NR13 6PX www.cube-install.com Registered in England No. 105718



Cert No. 15847 ISO 9001 ISO 14001 ISO 45001

### Key Stage 3 & 4 Students